

Fort Duquesne

2024 Regional Team Oil Bank



Oil Pattern Distance: 42 Feet
Forward Oil Total: 14.7 mL
Forward Boards Crossed: 294 Boards

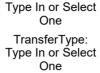
Reverse Brush Drop: 39 Feet
Reverse Oil Total: 11.7 mL
Reverse Boards Crossed: 234 Boards

Oil Per Board: Volume Oil Total: Total Boards Crossed:

50 uL 26.4 mL 528 Boards

55

4	Start	Stop	Loads	Speed	Crossed	Start	End	Feet	T.Oil
1	2L	2R	3	14	111	0.0	3,9	3.9	5550
2	8L	8R	1	18	25	3.9	6.4	2.5	1250
3	9L	9R	1	18	23	6.4	8.9	2.5	1150
4	10L	10R	3	18	63	8.9	16.5	7.6	3150
5	11L	11R	2	18	38	16.5	21.6	5.1	1900
6	12L	12R	2	22	34	21.6	27.8	6.2	1700
7	21	2R	0	22	0	27.8	42.0	14.2	0



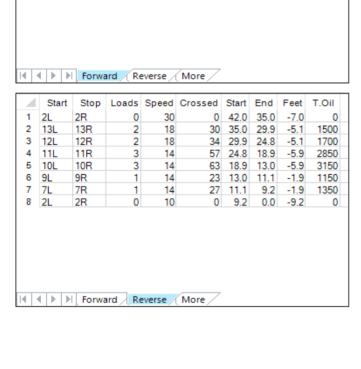
Conditioner:

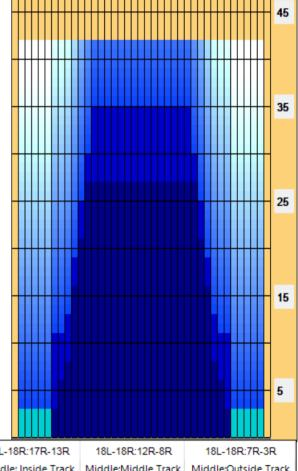
Type In or Select One
Forward

Reverse

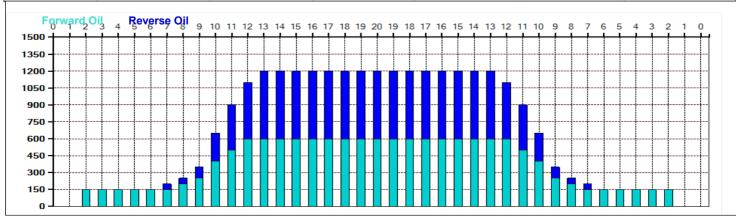
Combined

Buff





Item	3L-7L:18L-18R	8L-12L:18L-18R	13L-17L:18L-18R	18L-18R:17R-13R	18L-18R:12R-8R	18L-18R:7R-3R
Description	Outside Track:Middle	Middle Track:Middle	Inside Track:Middle	MIddle: Inside Track	Middle:Middle Track	Middle:Outside Track
Track Zone Ratio	7.5	1.85	1	1	1.85	7.5





2R

2R

2L

2L

Liberty Bell

2024 Regional Team Oil Bank



Oil Pattern Distance: 42 Feet 15.55 mL **Forward Oil Total:** Forward Boards Crossed: 311 Boards Reverse Brush Drop: **Reverse Oil Total: Reverse Boards Crossed:**

0

38 Feet 10.65 mL 213 Boards Oil Per Board: **Volume Oil Total: Total Boards Crossed:**

50 uL 26.2 mL 524 Boards

55

45

	Start	Stop	Loads	Speed	Crossed	Start	End	Feet	T.Oil
1	2L	2R	3	14	111	0.0	3.9	3.9	5550
2	7L	7R	2	14	54	3.9	7.8	3.9	2700
3	10L	10R	3	18	63	7.8	15.4	7.6	3150
4	11L	11R	2	18	38	15.4	20.5	5.1	1900
5	12L	12R	1	18	17	20.5	23.0	2.5	850
6	13L	13R	1	18	15	23.0	25.5	2.5	750
7	14L	14R	1	18	13	25.5	28.0	2.5	650

22

0 28.0 35.0 7.0

0 35.0 42.0 7.0

Type In or Select One TransferType: Type In or Select

Conditioner:

One

Forward

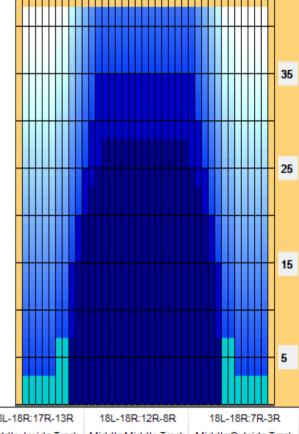
Reverse

Combined

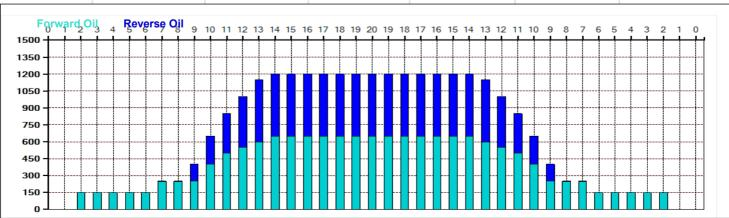
Buff







Item	3L-7L:18L-18R	8L-12L:18L-18R	13L-17L:18L-18R	18L-18R:17R-13R	18L-18R:12R-8R	18L-18R:7R-3R
Description	Outside Track:Middle	Middle Track:Middle	Inside Track:Middle	MIddle: Inside Track	Middle:Middle Track	Middle:Outside Track
Track Zone Ratio	7.06	1.9	1.01	1.01	1.9	7.06





Mason-Dixon Line

2024 Regional Team Oil Bank



Oil Pattern Distance: 42 Feet 14.4 mL **Forward Oil Total:** Forward Boards Crossed: 288 Boards **Reverse Brush Drop: Reverse Oil Total:** Reverse Boards Crossed: 225 Boards

39 Feet 11.25 mL

Oil Per Board: 50 uL V T

olume Oil Total:	25.65 ML
otal Boards Crossed:	513 Boards

4	Start	Stop	Loads	Speed	Crossed	Start	End	Feet	T.Oil
1	2L	2R	2	14	74	0.0	1.9	1.9	3700
2	7L	7R	2	14	54	1.9	5.8	3.9	2700
3	10L	10R	3	14	63	5.8	11.7	5.9	3150
4	10L	10R	3	18	63	11.7	19.3	7.6	3150
5	12L	12R	2	18	34	19.3	24.4	5.1	1700
6	2L	2R	0	22	0	24.4	27.0	2.6	0
7	2L	2R	0	26	0	27.0	34.0	7.0	0
8	2L	2R	0	30	0	34.0	42.0	8.0	0

Type In or Select One TransferType: Type In or Select One

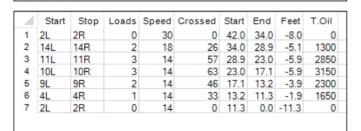
Conditioner:

Forward

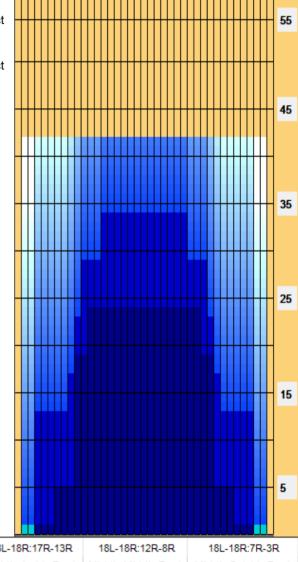
Reverse

Combined

Buff







Item	3L-7L:18L-18R	8L-12L:18L-18R	13L-17L:18L-18R	18L-18R:17R-13R	18L-18R:12R-8R	18L-18R:7R-3R
Description	Outside Track:Middle	Middle Track:Middle	Inside Track:Middle	MIddle: Inside Track	Middle:Middle Track	Middle:Outside Track
Track Zone Ratio	7.19	1.69	1.02	1.02	1.69	7.19

