

Dutch Country

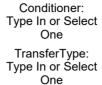



38 Feet Oil Pattern Distance: 42 Feet **Reverse Brush Drop:** Oil Per Board: 50 uL 13.45 mL 11.8 mL 25.25 mL **Reverse Oil Total: Forward Oil Total: Volume Oil Total:** Forward Boards Crossed: 269 Boards 236 Boards 505 Boards **Reverse Boards Crossed: Total Boards Crossed:**

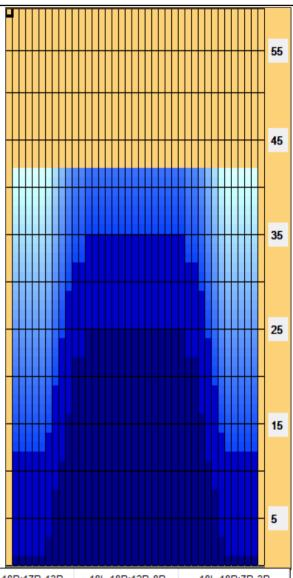
Sta	rt Stop	Loads	Speed	Crossed	Start	End	Feet	T.Oil
2L	2R	2	14	74	0.0	1.9	1.9	3700
7L	7R	1	14	27	1.9	3,8	1.9	1350
8L	8R	2	18	50	3.8	8.9	5.1	2500
9L	9R	1	18	23	8.9	11.4	2.5	1150
10L	10R	2	18	42	11.4	16.5	5.1	2100
11L	11R	2	22	38	16.5	22.7	6.2	1900
13L	13R	1	22	15	22.7	25.8	3.1	750
2L	2R	0	22	0	25.8	42.0	16.2	0

	Start	Stop	Loads	Speed	Crossed	Start	End	Feet	T.Oil
1	2L	2R	0	26	0	42.0	35.0	-7.0	0
2	13L	13R	1	22	15	35.0	31.9	-3.1	750
3	11L	11R	1	18	19	31.9	29.4	-2.5	950
4	10L	10R	2	18	42	29.4	24.3	-5.1	2100
5	9L	9R	2	18	46	24.3	19.2	-5.1	2300
6	8L	8R	2	18	50	19.2	14.1	-5.1	2500
7	7L	7R	1	18	27	14.1	11.6	-2.5	1350
8	2L	2R	1	18	37	11.6	9.1	-2.5	1850
9	2L	2R	0	18	0	9.1	0.0	-9.1	0

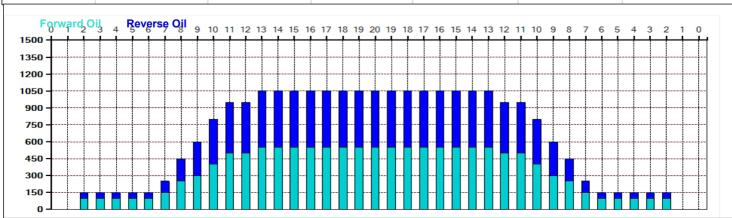
2021 Ohio State Finals







Item	3L-7L:18L-18R	8L-12L:18L-18R	13L-17L:18L-18R	18L-18R:17R-13R	18L-18R:12R-8R	18L-18R:7R-3R
Description	Outside Track:Middle	Middle Track:Middle	Inside Track:Middle	MIddle: Inside Track	Middle:Middle Track	Middle:Outside Track
Track Zone Ratio	6.18	1.4	1	1	1.4	6.18





Mount Penn Pagoda



55

45

35

25

15

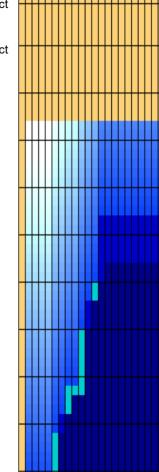
5

37 Feet Oil Pattern Distance: 42 Feet **Reverse Brush Drop:** Oil Per Board: 50 uL 16.45 mL 7.6 mL 24.05 mL **Reverse Oil Total: Volume Oil Total: Forward Oil Total:** Forward Boards Crossed: 329 Boards Reverse Boards Crossed: 152 Boards 481 Boards **Total Boards Crossed:**

4	Start	Stop	Loads	Speed	Crossed	Start	End	Feet	T.Oil	
1	2L	2R	3	14	111	0.0	3.9	3.9	5550	
2	6L	6R	2	18	58	3.9	9.0	5.1	2900	
3	8L	8R	2	18	50	9.0	14.1	5.1	2500	
4	10L	10R	3	14	63	14.1	20.0	5.9	3150	
5	12L	12R	2	18	34	20.0	25.1	5.1	1700	
6	14L	14R	1	18	13	25.1	27.6	2.5	650	
7	2L	2R	0	22	0	27.6	32.0	4.4	0	
8	2L	2R	0	30	0	32.0	42.0	10.0	0	

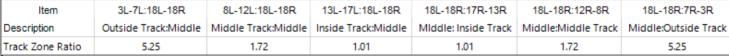
Type In or Select
One
TransferType:
Type In or Select
One

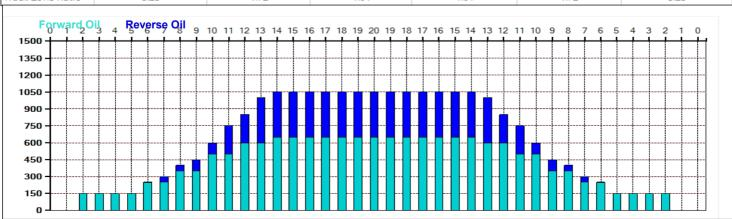




1 2L 2R 0 30 0 42.0 32.0 -10.0 2 13L 13R 3 22 45 32.0 22.7 -9.3 22 3 11L 11R 3 22 57 22.7 13.4 -9.3 28 4 9L 9R 1 18 23 13.4 10.9 -2.5 11 5 7L 7R 1 18 27 10.9 8.4 -2.5 13
9 11L 11R 3 22 57 22.7 13.4 -9.3 20 9 1 9 1 18 23 13.4 10.9 -2.5 13 7 1 7 1 18 27 10.9 8.4 -2.5 13
9L 9R 1 18 23 13.4 10.9 -2.5 1 7L 7R 1 18 27 10.9 8.4 -2.5 13
5 7L 7R 1 18 27 10.9 8.4 -2.5 13
6 2L 2R 0 14 0 8.4 0.0 -8.4

MIDDLE ROAD - V3








Red Rose City

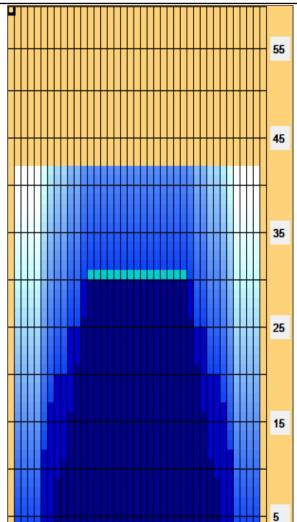


37 Feet Oil Pattern Distance: 42 Feet **Reverse Brush Drop:** Oil Per Board: 50 uL 16.4 mL 9.2 mL 25.6 mL **Reverse Oil Total: Forward Oil Total: Volume Oil Total:** Forward Boards Crossed: 328 Boards **Reverse Boards Crossed:** 184 Boards 512 Boards **Total Boards Crossed:**

1 2L 2R 3 14 111 0.0 3.9 3.9 5550 2 8L 8R 2 18 50 3.9 9.0 5.1 2500 3 9L 9R 1 18 23 9.0 11.5 2.5 1150 4 10L 10R 2 18 42 11.5 16.6 5.1 2100 5 11L 11R 2 18 38 16.6 21.7 26.8 5.1 1700 6 12L 12R 2 18 34 21.7 26.8 5.1 1700 7 13L 13R 2 18 30 26.8 31.9 5.1 1500 8 2L 2R 0 22 0 31.9 42.0 10.1 0	4	Start	Stop	Loads	Speed	Crossed	Start	End	Feet	T.Oil		
3 9L 9R 1 18 23 9.0 11.5 2.5 1150 4 10L 10R 2 18 42 11.5 16.6 5.1 2100 5 11L 11R 2 18 38 16.6 21.7 5.1 1900 6 12L 12R 2 18 34 21.7 26.8 5.1 1700 7 13L 13R 2 18 30 26.8 31.9 5.1 1500	1	2L	2R	3	14	111	0.0	3.9	3.9	5550		
4 10L 10R 2 18 42 11.5 16.6 5.1 2100 5 11L 11R 2 18 38 16.6 21.7 5.1 1900 6 12L 12R 2 18 34 21.7 26.8 5.1 1700 7 13L 13R 2 18 30 26.8 31.9 5.1 1500	2	8L	8R	2	18	50	3.9	9.0	5.1	2500		
5 11L 11R 2 18 38 16.6 21.7 5.1 1900 6 12L 12R 2 18 34 21.7 26.8 5.1 1700 7 13L 13R 2 18 30 26.8 31.9 5.1 1500	3	9L	9R	1	18	23	9.0	11.5	2.5	1150		
6 12L 12R 2 18 34 21.7 26.8 5.1 1700 7 13L 13R 2 18 30 26.8 31.9 5.1 1500	4	10L	10R	2	18	42	11.5	16.6	5.1	2100		
7 13L 13R 2 18 30 26.8 31.9 5.1 1500	5	11L	11R	2	18	38	16.6	21.7	5.1	1900		
152 1511 2 16 56 2616 5115 511 1566	6	12L	12R	2	18	34	21.7	26,8	5.1	1700		
8 2L 2R 0 22 0 31.9 42.0 10.1 0	7	13L	13R	2	18	30	26.8	31.9	5.1	1500		
	8	2L	2R	0	22	0	31.9	42.0	10.1	0		
	8 2L 2R 0 22 0 31,9 42.0 10.1 0											

Type In or Select
One
TransferType: Type In or Select
One

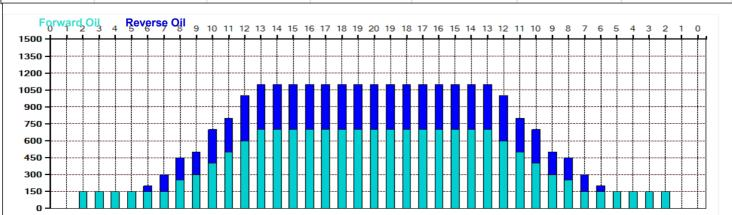




	Start	Stop	Loads	Speed	Crossed	Start	End	Feet	T.Oil		
1	2L	2R	0	30	0	42.0	30.0	-12.0	0		
2	12L	12R	2	18	34	30.0	24.9	-5.1	1700		
3	10L	10R	2	18	42	24.9	19.8	-5.1	2100		
4	8L	8R	1	18	25	19.8	17.3	-2.5	1250		
5	7L	7R	2	18	54	17.3	12.2	-5.1	2700		
6	6L	6R	1	18	29	12.2	9.7	-2.5	1450		
7	2L	2R	0	14	0	9.7	0.0	-9.7	0		
M ·	7 2L 2R 0 14 0 5.7 0.0 -9.7 0										

2022 USBC Women's Championships







Strawberry Square



55

45

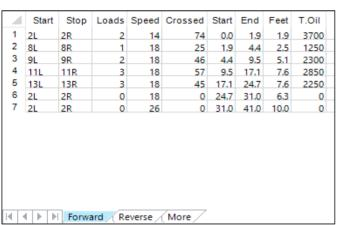
35

25

15

5

Oil Pattern Distance: 41 Feet **Reverse Brush Drop:** 38 Feet Oil Per Board: 50 uL 12.35 mL 13.15 mL 25.5 mL **Forward Oil Total: Reverse Oil Total: Volume Oil Total:** Forward Boards Crossed: 247 Boards Reverse Boards Crossed: 263 Boards **Total Boards Crossed:** 510 Boards



Start Stop Loads Speed Crossed Start End Feet

30

18

18

18

18

14

0

3


3

2

0

Type In or Selec One
TransferType: Type In or Selec One

Conditioner:



-7.0

-7.6

-7.6

-7.6

-5.1

0

2550

3150

3750

3700

0 41.0 34.0

51 34.0 26.4

63 26.4 18.8

11.2

18.8 11.2

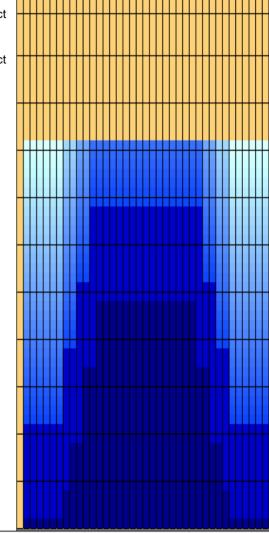
0 6.1 0.0 -6.1

6.1

75

74





2018 Ohio B	oys State Final	S
-------------	-----------------	---

2R

12R

10R

8R

2R

2R

2L

10L

2L

2 12L

3

4

5

6 2L

Item	3L-7L:18L-18R	8L-12L:18L-18R	13L-17L:18L-18R	18L-18R:17R-13R	18L-18R:12R-8R	18L-18R:7R-3R
Description	Outside Track:Middle	Middle Track:Middle	Inside Track:Middle	MIddle: Inside Track	Middle:Middle Track	Middle:Outside Track
Track Zone Ratio	5.5	1.67	1	1	1.67	5.5

