

2016 Geelong Youth Cup



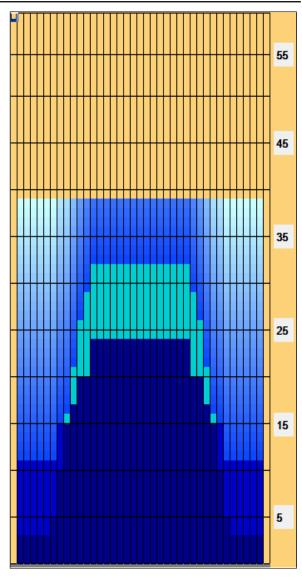
Oil Per Board: Oil Pattern Distance: 39 Feet Reverse Brush Drop: 31 Feet 50 uL **Forward Oil Total:** 17.3 mL **Reverse Oil Total:** 7.1 mL **Volume Oil Total:** 24.4 mL Forward Boards Crossed: 346 Boards 142 Boards 488 Boards **Reverse Boards Crossed: Total Boards Crossed:**

1 2L 2R 3 14 111 0.0 3.9 3.9 5550 2 7L 7R 1 14 27 3.9 5.8 1.9 1350 3 8L 8R 2 18 50 5.8 10.9 5.1 2500 4 9L 9R 2 18 46 10.9 16.0 5.1 2300 5 10L 10R 2 18 42 16.0 21.1 5.1 2100 6 11L 11R 2 18 38 21.1 26.2 5.1 1900 7 12L 12R 1 22 15 29.3 32.4 3.1 750 8 13L 13R 1 22 15 29.3 32.4 3.1 750 9 2L 2R 0 30 0 32.4 39.0 6.6 0		Start	Stop	Loads	Speed	Crossed	Start	End	Feet	T.Oil					
3 8L 8R 2 18 50 5.8 10.9 5.1 2500 4 9L 9R 2 18 46 10.9 16.0 5.1 2300 5 10L 10R 2 18 42 16.0 21.1 5.1 2100 6 11L 11R 2 18 38 21.1 26.2 5.1 1900 7 12L 12R 1 22 17 26.2 29.3 3.1 850 8 13L 13R 1 22 15 29.3 32.4 3.1 750	1	2L	2R	3	14	111	0.0	3.9	3.9	5550					
4 9L 9R 2 18 46 10.9 16.0 5.1 2300 5 10L 10R 2 18 42 16.0 21.1 5.1 2100 6 11L 11R 2 18 38 21.1 26.2 5.1 1900 7 12L 12R 1 22 17 26.2 29.3 3.1 850 8 13L 13R 1 22 15 29.3 32.4 3.1 750	2	7L	7R	1	14	27	3.9	5.8	1.9	1350					
5 10L 10R 2 18 42 16.0 21.1 5.1 2100 6 11L 11R 2 18 38 21.1 26.2 5.1 1900 7 12L 12R 1 22 17 26.2 29.3 3.1 850 8 13L 13R 1 22 15 29.3 32.4 3.1 750	3	8L	8R	2	18	50	5.8	10.9	5.1	2500					
6 11L 11R 2 18 38 21.1 26.2 5.1 1900 7 12L 12R 1 22 17 26.2 29.3 3.1 850 8 13L 13R 1 22 15 29.3 32.4 3.1 750	4	9L	9R	2	18	46	10.9	16.0	5.1	2300					
7 12L 12R 1 22 17 26.2 29.3 3.1 850 8 13L 13R 1 22 15 29.3 32.4 3.1 750	5	10L	10R	2	18	42	16.0	21.1	5.1	2100					
8 13L 13R 1 22 15 29.3 32.4 3.1 750	6	11L	11R	2	18	38	21.1	26.2	5.1	1900					
9 2L 2R 0 30 0 32.4 39.0 6.6 0															

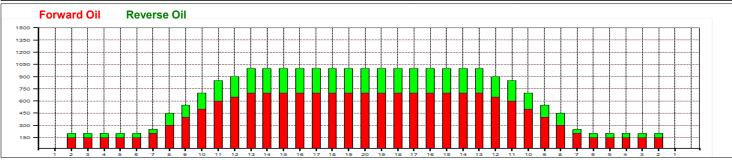
	Start	Stop	Loads	Speed	Crossed	Start	End	Feet	T.Oil						
1	2L	2R	0	30	0	39.0	24.0	-15.0	0						
2	13L	13R	1	26	15	24.0	20.4	-3.6	750						
3	11L	11R	1	22	19	20.4	17.3	-3.1	950						
4	10L	10R	1	18	21	17.3	14.8	-2.5	1050						
5	8L	8R	2	14	50	14.8	10.9	-3.9	2500						
6 2L 2R 1 14 37 10.9 9.0 -1.9 1850															
7	7 2L 2R 0 10 0 9.0 0.0 -9.0 C														

Conditioner: Type In or Select One TransferType: Type In or Select One





	Item	3L-7L:18L-18R	8L-12L:18L-18R	13L-17L:18L-18R	18L-18R:17R-13R	18L-18R:12R-8R	18L-18R:7R-3R
	Description	Outside Track:Middle	Middle Track:Middle	Inside Track:Middle	MIddle: Inside Track	Middle:Middle Track	Middle:Outside Track
•	Track Zone Ratio	4.76	1.45	1	1	1.45	4.76

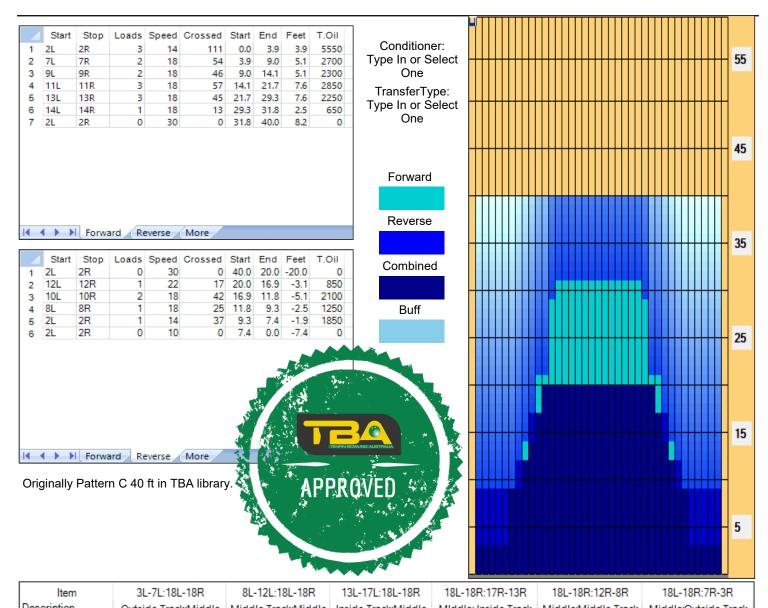




2018 FOW Ladies Classic



Oil Pattern Distance: 40 Feet **Reverse Brush Drop:** 30 Feet Oil Per Board: 50 uL 22.35 mL 16.3 mL 6.05 mL **Forward Oil Total: Reverse Oil Total: Volume Oil Total:** Forward Boards Crossed: 326 Boards Reverse Boards Crossed: 121 Boards **Total Boards Crossed:** 447 Boards



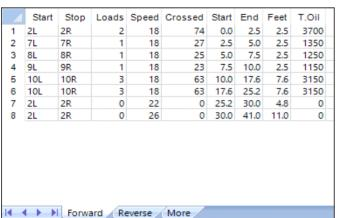
Jescription	Outside Track:Middle	Middle Track:Middle	Inside Track:Middle	Middle: Inside Track	Middle:Middle Track	Middle:Outside Track
rack Zone Ratio	4.32	1.7	1.01	1.01	1.7	4.32
Forward O	il Reverse Oil	10 11 12 13 14 15 1	6 17 18 19 20 19 18	17 16 15 14 13 12 1	11 10 9 8 7 6 5	4 3 2 1 0
1500	Ĭ 	 		1 1 1 1 1	 	-
1350	+					
1200	 -					
1050	 					
900			}	<mark> - - - </mark>		
750		 <u> -</u> -			<u> </u>	
600		<u></u> 	 		-	
450		╌ <mark>╟╌╢╌╢╌╢</mark> ╌╢┼╢┼╢╌╢	 			
300 -	╎┈╎┈╎┈╎┈ ┢╌ <mark>┇</mark>	<mark></mark>	<u> </u>			
150	▆▗▆▗▆▗▊▗▊▗▋				█▞▊▞▊▞▊▞ 	
ا ا ا						



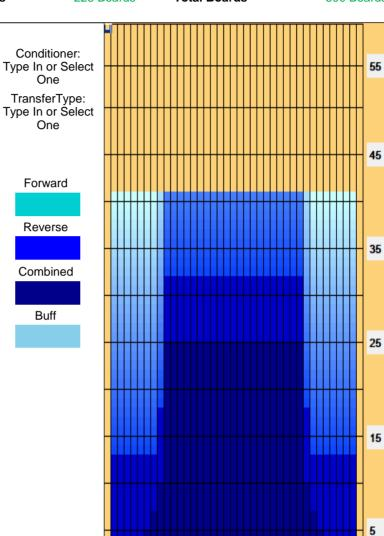
Modified Blue 2



Oil Pattern 41 Feet **Reverse Brush** 37 Feet Oil Per 50 uL 13.75 mL 11.25 mL 25 mL **Forward Oil Total: Reverse Oil Volume Oil** Forward Boards Crossed: 275 Boards **Reverse Boards** 225 Boards **Total Boards** 500 Boards



K →	\mapsto	Forwa	ard Re	everse	More										
	- ·									\neg					
	Start	Stop			Crossed			Feet	T.Oil						
1	2L	2R	0	30	0	41.0	32.0	-9.0	0						
2	10L	10R	2	22	42	32.0	25.8	-6.2	2100						
3															
4															
5															
6															
	6 2L 2R 0 14 0 9.2 0.0 -9.2 0														
										-					
										-					
										-					
										-					
										-					
I4 →	\mapsto	Forwa	ard Re	everse	More										



Ite	m				3L-	7L:	181	-1	8R			8	L-1	2L:	18L	18	3R		•	13L	-17	L:18	BL-	18F		1	8L-	18F	2:17	'R-1	3R		18	3L-1	8R:	12F	₹-8	R		1	8L-	18F	₹:7F	₹-3	٦
Descriptio	n			Out	sid	e T	rac	k:N	/lide	dle	1	/lid	dle	Tra	ack	:Mi	dd	le	In	sid	e T	racl	сM	idd	le	MI	dd	le: I	nsio	le T	rac	k I	Mid	ldle	Mic	ddle	e Tr	rack	: 1	Mid	dle	:Ou	tsid	le T	rack
Track Zon	e Ra	atio				4	1.76							1.	33							1							1						1.3	3						4.	76		
Fo	orwa	ard	Oil		R	ev	ers	e (Dil																																				
1500 -) 1	1 2	2 3	3 4	- 5	6	6	7	8	9	10	1	1 1:	2 1	3	14	15	16	5 1	7 1	8	19 :	20	19	18	17	16	15	14	13	12	11	10	9	8	7	6	5 5		4 :	3	2	1	0	
1350 -								-	+	+						+-	+				ļ	+	╁		+-		+				+		+			+				 		 			

